

1. Features

SOD-123



2. Mechanical Data

- Case:Molded Plastic,SOD-123.
- Epoxy:UL 94V-0 rate flame retardant.
- Terminals:Plated Leads Solderable per MIL-STD-750, Method-2026.
- Marking:FK
- Marking:marked on body.



3. Maximum Ratings

Electrical Characteristics Rating at 25°C ambient temperature unless otherwise specified.

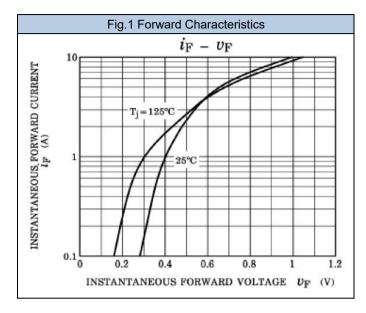
Characteristic	Symbol	Value	Unit	
Repetitive Peak Reverse Voltage	V_{RRM}	30	V	
Forward Current	I _F	1	Α	
Non-Repetitive Peak Forward Current t = 8.3ms	I _{FSM}	22	Α	
Junction Temperature	T _J	-40 to+125	°C	
Storage Temperature Range	T _{sta}	-40 to+125	°C	

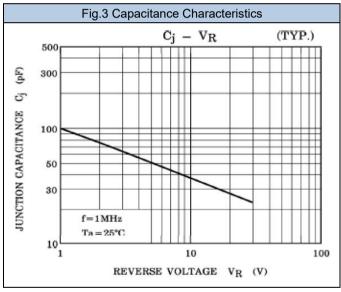
4. Electrical Characteristics (T_a =25 $^{\circ}$ C unless otherwise noted)

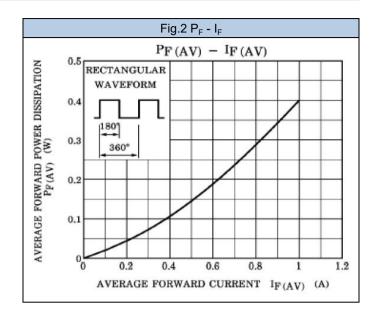
Parameters	Symbol	Cindition	Min	TYP	Max	Unit
		I _F = 0.1A		0.25	-	
Forward Voltage	V_{F}	$I_{F} = 0.7A$	-	0.33	0.37	V
		I _F = 1A		0.36	-	
Reverse Current	I _R	V _R = 30V	-	-	1.5	mA
Capacitance between terminals	C _T	$V_R = 10 \text{ V}, f = 1 \text{ MHz}$	-	40	-	pF

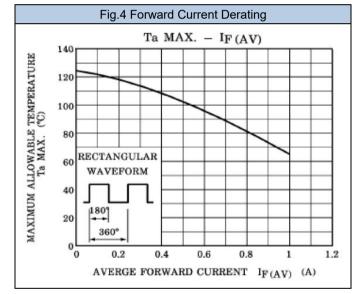


5. Rating And Characteristic Curves





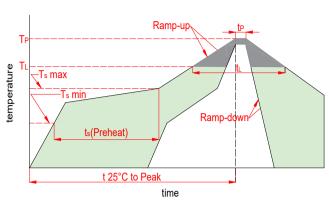






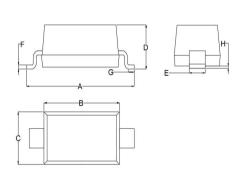


6. Soldering Parameters




	Reflow Condition	Lead-free	
	Temp. min(T _s (min))	150℃	
Pre Heat	Temp. max(T _s (min))	200℃	
	Time(min to max)(t _s)	60~120s	
Aver. ramp up rate(Liquidus Temp.)(T _L)to peak		3℃/s max	
T _S (max) to T _L -Ramp-up Rate		3℃/s max	
Reflow	Temp.(T _L)(Liquidus)	217℃	
	Temp.(t _L)(Liquidus)	60~150s	
Peak Temp.(T _P)		260 ^{+0/-5} ℃	
Time within actual peak Temp.(t _p)		30s max	
Ramp-down Rate		6℃/s max	
Time 25° C to peak Tempe.(T_p)		8 minutes max	
Do not exceed		260℃	

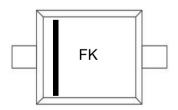
7. Dimensions



Dimensions	Inches		Millimeters		
Difficusions	Min	Max	Min	Max	
Α	0.136	0.152	3.450	3.850	
В	0.100	0.110	2.550	2.800	
С	0.059	0.067	1.500	1.700	
D	0.035	0.049	0.900	1.250	
E	0.018	0.028	0.450	0.700	
F	0.004	0.006	0.090	0.150	
G	0.008	0.020	0.200	0.500	
Н	0.000	0.004	0.010	0.100	



8. Part Marking System



9. Package Information

Package	Туре	Tape Width(mm)	Quantity(pcs)
SOD-123	CRS01W	8	3000



Important Notice and Disclaimer

- Reproducing and modifying information of the document is prohibited without from XINNUO.
- XINNUO reserves the right to make changes to this document and its products and specifications.
- XINNUO disclaims any and all liability arising out of the application or use of any product including damages incidentally and consequentially occurred.
- XINNUO does not assume any and all implied warranties, including warranties of fitness for particular purpose, non-infringement and merchantability.
- Applications shown on the here in document are examples of standard use and operation. Customers are responsible in comprehending the suitable use in particular applications.XINNUO makes no representation or warranty that such applications will be suitable for the specified use without further testing or modification.
- The products shown her are not designed and authorized for equipments requiring high level of reliability or relating to human life and for any applications concerning life-saving or life-sustaining, such as medical instruments, transportation equipment, aerospace machinery et cetera. Customers using or selling these products for use in such applications do so at their own risk and agree to fully indemnify XINNUO for any damages resulting from such improper use or sale.
- · Since XINNUO uses lot number as the tracking base, please provide the lot number for tracking when complaining.